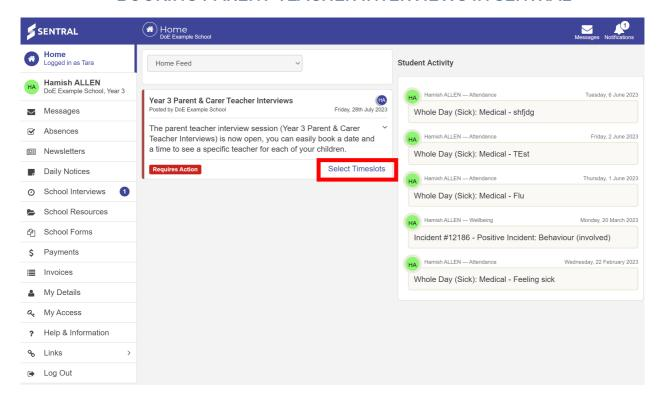
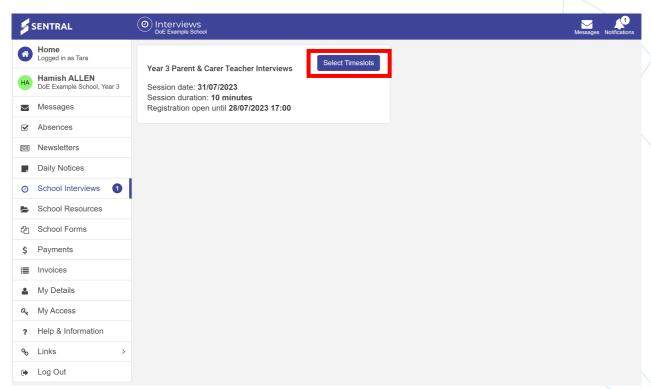


BOOKING PARENT-TEACHER INTERVIEWS IN SENTRAL



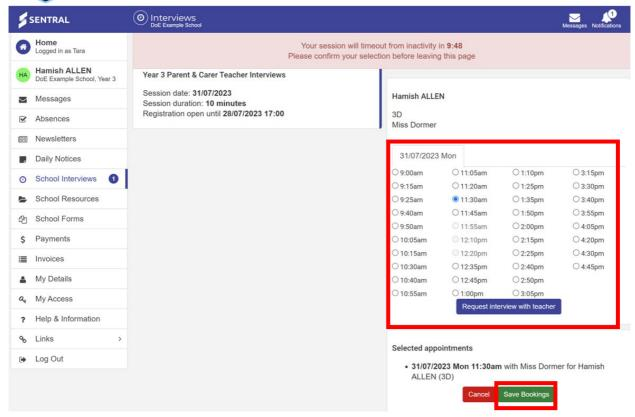
Once logged into the Sentral Parent Portal, you will see Parent-teacher Interviews in the home feed.

Click on Select Timeslots.

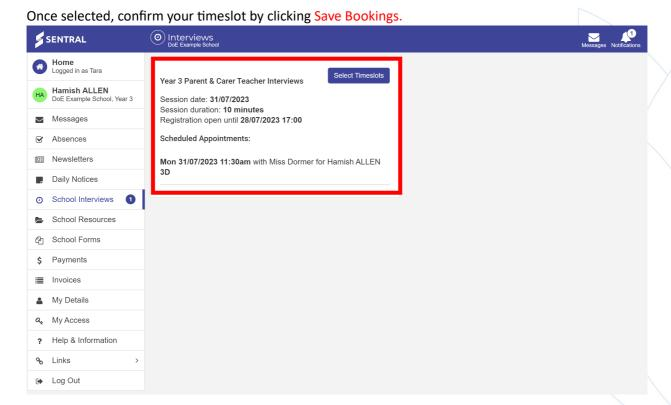


Information about the interviews will appear here. Click on the Select Timeslots button to select your preferred interview session time.





Select any available session time, shown in black text. The grey shaded text means that the timeslot is unavailable.

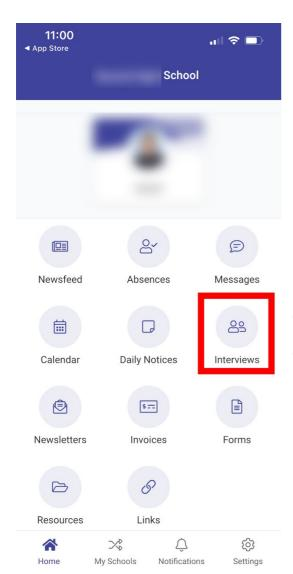


Once saved, your confirmed interview booking time will appear. You will also receive an automatic email notification.



Note: You can go back into the Sentral Parent Portal at any time to change your timeslot, up until the registration closing date. The number 1 under the **School Interviews** tab will stay there until the interview session has been completed.

BOOKING PARENT-TEACHER INTERVIEWS IN SENTRAL PARENT APP



Click on the **Interviews** button which will take you to a similar looking page to the Parent Portal – there may be some differences due to the smaller device.